# SFY

20



Finding solutions. Generating success.

# **AGENCY PERFORMANCE REPORT**

PERFORMANCE RESULTS FOR STATE FISCAL YEAR 2020 Program Year 2019

# **Table of Contents**

Introduction	3
Key Services	3
Waiting List	3
COVID-19 Impact	4
Agency Overview	6
Mission	7
Core Functions	7
Vision	7
Funding	7
Staff	7
WIOA and Collaborative Partnerships	8
IVRS Bureau Functions	8
IVRS Customers	9
Disability Determination Services Bureau	10
How We Determine Success	10
IVRS Independent Living Services	11
Strategic Plan	12
IVRS Strategic Plan Goals	14
State Plan Goals	18
Performance Plan Results	21
Key Results 1 of 2	21
Key Results 2 of 2	24
Agency Contacts	25
Agency Performance Plan Results	26

### Introduction

This report represents Iowa Vocational Rehabilitation Services (IVRS) outcomes related to our Agency Performance Plan ending June 30, 2020. IVRS is a division of the Iowa Department of Education. Information in this report is provided in accordance with the Accountable Government Act to improve decision-making and increase accountability to Iowa stakeholders and citizens.

Our Agency Performance Report will provide an update on progress toward the IVRS strategic plan goals as well as information on performance of the three identified core functions of the agency:

- Vocational Rehabilitation Services and Independent Living
- Economic Supports
- · Agency Resource Management.

Information for the two major program areas named below will be presented using the *Key Results Template*. These continue to be key indicators of this agency's success in providing services to our customers.

To comment on 2020 performance would not be right without mentioning our ability to adapt and continue with employment service provision through the COVID-19 pandemic. In March, within a week time frame, 90% of staff was able to move to a virtual, telework environment. Through the summer months, this continued with a gradual transition to a hybrid service model. The needs of individuals with disabilities and our business partners continued through this whole time, with ever changing dynamics that staff have had to adjust to. We are proud regarding the IVRS staff's ability to focus on employment service delivery during this difficult time.

# **Key Services**

Key services of the agency are essentially separated into two major program areas:

- 1. Services that assist lowans with disabilities to become employed in the competitive labor market or to live independently in their homes through provision of various supports.
- 2. Services involving the evaluation of Iowa citizens' disabilities to determine eligibility for economic support via Social Security disability benefits.

# **Waiting List**

IVRS has managed a waiting list of eligible job candidates seeking vocational rehabilitation services since May 2002, and has had to balance the need for VR services against restricted funding and limited staff capacity to meet all needs identified. We have focused on increased staff capacity through expansion of third party contracts. These contracts are related to employment services for workers age 55 and older as well as a specific focus on students with disabilities in transition. Our Intermediary Network contract with our community colleges, our Transition Alliance Programs with our school districts, Project Searches, Making the Grade and our lowa School for the Deaf contract are all examples of strategic initiatives improving capacity and positively influencing employment outcomes. Approximately \$3 million additional federal monies came to lowa consumers because of these partnerships.

The individuals currently on the waiting list are those individuals eligible for the "Others Eligible" category. Individuals with significant disabilities or those with the most significant disabilities are entering service delivery almost immediately. Strategies related to moving individuals into service is directly correlated with the Workforce Innovation and Opportunity Act legislation that

significantly shifted the programming of IVRS so that individuals with disabilities are able to receive services as part of the mainstream of society. As a result, those individuals whose disability is not as significant can and should be served by the core partner services. This allows IVRS to focus on serving individuals with the most significant disabilities as well as providing for increased access for students in high school who are under an Individual Education Plan or covered under section 504.

So while the IVRS caseload appears to be a constant, in actuality IVRS is serving substantially more individuals with disabilities. We also are assisting core partners in learning how to serve those individuals for whom the disability is not as significant as those served by IVRS.

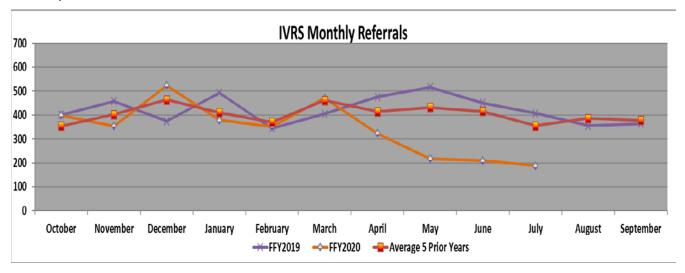
The active caseload (without the waiting lists) contained 11,533 cases on June 30, 2020. This is 2 more than May 31, 2020, and 752 less than a year ago at this time, June 30, 2019. The total caseload contained 11,716 cases on June 30, 2020.

The waiting list on June 30, 2020 contained 0 SD and 183 OE for a total of 183; this is 142 less than May 31, 2020, and 36 more than a year ago, June 30, 2019.

# **COVID-19 Impact**

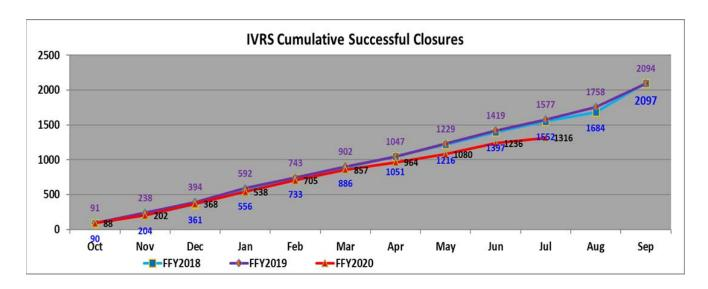
#### Referrals:

The average monthly referrals for the previous 3 federal fiscal years was 434. The average referrals from April 2020 – July 2020 are 234. The average decrease per month is 200. There has been a steady decrease in referrals since the pandemic; April - 323, May - 217, June - 209, and July - 188.



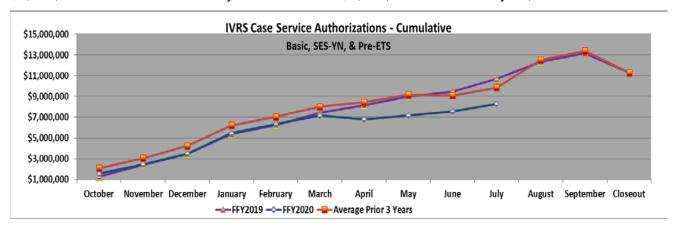
#### Successful Outcomes:

The average monthly successful closures for the previous 3 federal fiscal years was 173. The average successful closures from April 2020 – July 2020 are 114. The average decrease per month is 59. The successful closures since the pandemic; April – 107, May – 116, June – 156, July – 80.



#### **Case Service Authorizations/Expenditures:**

The total dollar amount projected for all case services in 2020 as of February 29, 2020, was \$11,513,913. There was a 1% increase in count and dollar amount authorized at the same time at February 28, 2019. The total dollar amount authorized for all case services in 2020 is \$8,298,750 and is 25% less than year FFY2019 or \$2,709,844 less than July 31, 2019.



Job Candidates with Authorization: The number of 2020 cases with an authorization is 5,306 and is 16% less than FFY2019 a year ago July 31, 2019.

The amount expended for all case services in 2020 is 13% less than last year FFY2019 at this time or \$1,083,018 less.

#### **Transportation:**

In comparing March through July 2019 expenditures to March through July 2020 expenditures, In-State travel decreased by approximately 63%, State Vehicle decreased by approximately 57% and Out of State Travel decreased by approximately 105%. **Note**: this is just amount paid during these 5 months; the expenses were not necessarily for those 5 months.

#### IT Dollars (VPN) charges/other devices:

	Tracking Cost Increases Due to Staff Working Remotely						
Company	Reason	March	April	May	June	July	TOTAL
ICN	Bandwidth increase from 30mb to 80 mb into Parker Building	472.5	1121.45	954	954	954	4455.95
RingCentral	Faxing solution	141.57	160.86	148.87	148.93	129.85	730.08
NCP	Additional VPN licenses		308	336	290.5		934.5
TOTAL 614.07 1590.31 1438.87 1393.43 1083.85 6120.						6120.53	

# **Agency Overview**

Iowa Vocational Rehabilitation Services (IVRS) exists to serve individuals with disabilities under Title II and Title XVI of the federal Social Security Act and Title IV of the Workforce Innovation and Opportunity Act (WIOA). IVRS serves people with disabilities by: 1) providing vocational-related assistance to achieve economic independence through competitive integrated employment; or 2) providing disability determinations that result in appropriate financial benefits per Social Security Administration guidelines.

Services through the Independent Living Program may provide financial assistance to enable persons with disabilities to maintain independent functioning as long as possible within their communities and to prevent institutionalization. Examples of these services would include bathroom modifications and ramps to improve physical accessibility for safe entry/exit. IVRS is an integral part of the statewide disability community and has demonstrated leadership nationally in assisting individuals with disabilities through a progressive employment process to achieve competitive integrated employment for the most significantly disabled lowans who have never worked.

The current statements of mission and vision are included below. The Strategic Objectives are identified in the results section of this report.

#### **Mission**

We provide expert, individualized services to lowans with disabilities to achieve their independence through successful employment and economic support.

#### **Core Functions**

Assist eligible lowans with disabilities in obtaining, maintaining and advancing in employment through rehabilitation services individually designed to disability and employment needs. Provide specialized services to the business community to meet their workforce and workplace needs.

Determine eligibility of Iowans who apply for disability benefits administered by the federal Social Security Administration.

#### **Vision**

#### **Vocational Rehabilitation Services Vision:**

Making a positive difference with every person, one person at a time.

#### **Disability Determination Services Bureau Vision:**

Best Decision, Every Claimant, Every Time.

# **Agency Background**

# **Funding**

IVRS is the largest division of the Department of Education and functions with considerable autonomy. The division employs 399 people in 44 locations throughout the state. Employees work within three bureaus and a Planning and Development Team.

Recap of Basic Support Resources: Match Source Federal Earned

IVRS State Appropriation / Federal 5,287,889.66 19,537,883.41

IVRS Contributed Funds / Federal 0.00 0.00

Match from Contracts / Federal 1,543,405.47 5,702,629.60

Adjustment to Federal amount available

Total Match / Federal Earned 6,831,295. 25,240,513.01

IVRS received federal funds totaling approximately \$27 million from the Social Security Administration (no state funds).

#### Staff

The majority of staff persons are professionally trained rehabilitation counselors and disability examiners. 99% of the counselors have Master's degrees in Counseling or a closely related field. IVRS is mandated by its federal funding agency, the Rehabilitation Services Administration, to employ qualified rehabilitation counselors. All disability examiners have at least a Bachelor's degree or its equivalent. In addition, DDSB has on its payroll 37 professional consultants who are licensed as physicians, clinical psychologists, or speech pathologists. Most

IVRS employees are covered under collective bargaining agreements negotiated with Iowa United Professionals or the American Federation of State, County and Municipal Employees.

All employees of the Planning Development Team, Administrative Services and Disability Determination Services bureaus work in the Des Moines area. With the exception of a few administrative personnel and the Des Moines area office, the Rehabilitation Services Bureau employees are geographically located outside of Des Moines to cover all 99 counties and every high school in the state. As stewards of the public trust, IVRS maintains an efficient workforce by assigning staff to multiple locations so that every community college, regent's institution, county, community rehabilitation programs, high school and most mental health institutes have access to an IVRS staff person. We have continued to make a commitment to the use of technology in efforts to reduce travel costs and find efficiencies in communication and access to information.

# **WIOA and Collaborative Partnerships**

In July 2014, federal legislation passed on the Workforce Innovation and Opportunity Act. (WIOA) This mandates that IVRS, IWD, Adult Education/Literacy, Dislocated Worker Program, Wagner-Peyser, and the Youth Programs work collaboratively to maximize resources and minimize duplication. IVRS has been a key partner in the Unified Planning and development of the Memorandum of Understanding. IVRS continues to collaborate with our partner agencies to improve work effectiveness.

We recognize that IVRS' work in the One-Stops expands opportunities for persons with disabilities through the technical expertise and guidance that IVRS staff provides in advocacy, system development, and accessibility technical assistance. This occurs through communication and avoiding duplication of services through true collaboration. Stronger partnerships are encouraged beyond simple co-location or itinerant offices in the Iowa Workforce Development Centers, community colleges, regent's institutions and through coverage at our mental health institutions.

The Iowa Workforce Development State Board formed a standing committee led by IVRS representation called the Disability Access Committee. The Statewide Disability Access Committee is made up of diverse representation from various stakeholders and provides guidance to local and regional Disability Access Committees in positively impacting physical and program accessibility at the local One Stop Centers as well as creating action steps to impact service delivery focused on employment through the implementation of an integration model.

The IVRS Administrator is a voting member of the state workforce board. The Iowa Unified State Plan was submitted this past year and approved by our federal partners. IVRS has several staff members participating in cross system leadership teams for state plan purposes.

#### **IVRS Bureau Functions**

The Rehabilitation Services Bureau (RSB) has the primary responsibility for delivering the statewide program of quality vocational rehabilitation services to all recipients and eligible lowans with disabilities through direct and purchased services from a network of providers. The focus of the RSB is training individuals with disabilities to prepare for, obtain, and maintain employment and as such, works very closely with the Department of Education and Iowa Workforce Development.

The Disability Determination Services Bureau (DDSB) is responsible for determining the eligibility of Iowa residents who apply for Social Security Disability Insurance (Title II), and Supplemental Security Income (Title XVI), or the Department of Human Services Medicaid programs. DDSB makes the initial determination of eligibility and any subsequent determination of continuing eligibility and handles first-level appeals of unfavorable decisions.

The Administrative Services Bureau (ASB) provides fiscal, personnel, information technology services and administrative support to the other Bureaus.

The Planning and Development Team (PDT) is responsible for planning, program evaluation, and outreach. The mission of the PDT is to provide analysis, strategic initiatives and program service delivery enhancing the agency's ability to comply with federal and state regulations in the delivery of our federal grant award. PDT optimizes available resources to enhance implementation of the IVRS agency mission and vision.

#### **IVRS Customers**

IVRS customers are individuals with disabilities who need vocational and other assistance to help meet their goals for employment through the RSB. IVRS works with individuals experiencing all types of disability with the exception of visual impairments, those individuals are served by the Iowa Department for the Blind.

The Independent Living Program encourages personal independence and assists individuals with disabilities to remain living in their home and community. The DDSB provides needed financial benefits due to an individual's disability. Vocational rehabilitation and disability determination programs are eligibility rather than entitlement programs. Applicants must meet federally determined criteria. Customers of RSB and DDSB may apply on multiple occasions during their lifetime. Customers of the vocational rehabilitation program – be they lowans with disabilities or the business community, expect and receive professional and accurate career planning information and involvement to achieve workforce planning, placement or personal independence. DDSB claimants require accurate and timely decisions on their claims.

IVRS also provides oversight of state and federal monies that pass through our Division and are dispersed to the Statewide Independent Living Council and six independent living centers in the state of Iowa. The Centers provide five core services that assist Iowans with disabilities to be able to remain living independently in the community of their choice, as follows: 1. Information and Referral; 2. Independent Living Skills Training; 3. Peer Support; 4. Individual and Systems Advocacy; and 5. Transition

Central Iowa Center for Independent Living - Des Moines Access 2 Independence- Iowa City

Disabilities Resource Center of Siouxland- Sioux City

The six centers include:

League of Human Dignity, Southwest Iowa Center for Independent Living - Council Bluffs Illinois/Iowa Center for Independent Living - Rock Island South Central Iowa Center for Independent Living – Oskaloosa

#### **Disability Determination Services Bureau**

The Disability Determination Services bureau has met and exceeded the requirements set out by the Social Security Administration for accuracy and timeliness associated with determinations on disability claims. The Social Security Administration (SSA) provides data metrics to the DDS bureau each Federal Fiscal Year. The achievements outlined here reflect DDS performance for three reporting quarters.

FY 2020 presented the DDS with multiple challenges; however, staff worked tirelessly toward its goals. Below are just a few of the many accomplishments through June 30, 2020.

- Transitioned all staff to a new case processing system.
- Implemented work at home during the COVID -19 pandemic response and mitigation.
- Despite suspension of multiple adverse action case types by SSA, the DDS percent of receipts cleared is remarkably at 98.4%.
- Cleared 100% of SSA targeted workloads, including Initial, Reconsideration, and Continuing Disability Reviews
- Processing time for all case levels remains in the top five best in the Nation.
- Provided critical assistance to multiple DDSs including determinations and medical/psychological reviews
- Provided excellent customer service by creating a high quality product, with an initial performance accuracy of 97.1%

The DDS provides generous allocation of resources to Social Security Administration initiatives, which further the SSA mission. The bureau chief serves on the Disability Case Processing System (DCPS) Steering Committee, and staff on the Disability User Integration Team, provide ongoing essential feedback to the DCPS Chief Program Officer. Early lowa support for this critical systems modernization will help ensure the final product meets the needs of the DDS community. Staff to serve on multiple national workgroups and pilots where their valuable input influences policy and procedure.

The bureau chief also serves as President of the National Council of Disability Determination Directors (NCDDD). This role provides a seat at the table on the National Disability Issues Group (NDIG), where innovative ideas improve our disability processes.

#### **How We Determine Success**

Competitive success is determined at the federal level by performance standards and indicators. In DDSB, that translates to timeliness and accuracy of case processing; on the vocational rehabilitation side, success relates to employment outcomes and equal access to services. IVRS has a myriad of data collection and reporting requirements and due to feedback received from our strategic planning efforts, staff clearly voiced a feeling of being overwhelmed by data reporting requirements. Initiatives are underway to focus on employment outcomes and pre-employment transition hours as clear priority areas. Under WIOA, the performance standards continue to be in transition as we move towards an accountability system with common measures across core programs.

#### **QA Process for IVRS**

During the 2019 year, IVRS updated their QA process to better understand the quality of work that the field staff are offering to the job candidates that they serve. As part of this change, we developed a process that would move beyond just the required standard and move to a more complete look at the quality above what is required.

During the year, each office in the state had 10 files reviewed by the area office supervisors and then four offices (Cedar Rapids, Council Bluffs, Iowa City and Dubuque) had a more in-depth review by the QA team. During these reviews, the QA team looked at the complete case files for 10 cases for each professional staff in those offices. This allowed us as a state to get a baseline for every office and then begin the more in-depth look at every office over the next three years. Over this time every office in the state will have the in-depth review (in 2020 it will be Burlington, Davenport, Sioux City and Fort Dodge and in 2021 Des Moines, Ames, Mason City, Waterloo and Ottumwa) and the process will continue to get developed to better understand the unique needs of our job candidates as well as the field staff.

The results are then shared back with the offices so that training could be developed to move towards continual improvement in all areas of case services. These results were used to influence future trainings for the offices and statewide as well as individual training needs for staff. Results showed that the state is performing at a high level in the required/mandated areas and are progressing in the Quality areas. In addition to this we have been able to identify specific areas that need more monitoring and based on this we are able to change the focus of the 10 file reviews completed by the office supervisors to drive positive change during the year for active files. Some of the training areas that have been put into place over the past year have been, Plan Development, Use of Labor Market Information, Eligibility, Case Note Documentation and IRRS Entry. We have used this as a way to also better develop our computer system to make the process easier on field staff. Some of the areas are making more forms accessible through the IRSS system as well and easier entry of Pre-ETS tracking and monitoring. We still have plans to update the case note system to tie them to services so all services are tied to an entry for the case notes.

Some of the areas that we will continue to closely monitor is documentation at closure and Pre-ETS documentation. The final area that we have been working on and will need to continue to monitor is the documentation and tracking of Measurable Skill gains and Credential Attainment. We have done some training on this based on information from the review but it will need to continue to be monitored and tracked to make sure that the agency is getting credit for all services that are being provided to increase the skill level of the Job Candidates that we serve.

# **IVRS Independent Living Services**

Twenty one individuals were served this past program year through IL services. They received the following services:

- 7 home and bathroom modifications
- 3 ramps for homes built
- 2 Scooters purchased
- 2 vehicle modifications
- 1 Scooter seat purchased
- 1 Power "Hoyer" lift with scale built in "financial assistance with copay"
- 1 Power mobility device "financial assistance with copay
- 1 scooter lift purchase
- 1 wheelchair lift repair
- 1 Concrete landing pad poured at bottom of accessible ramp
- 1 Confinement fence

These clients are provided with information about information 211, the Centers for Independent Living, and the vocational side IVRS as part of our information and referral service. Those services are discussed at intake and then followed up throughout the case, even at closure. Results were:

- 21 people met their IL goals (successful)
- 5 people were listed as "Other" That means they did not maintain contact with me or follow through or make any progress. 4 didn't maintain contact in this case and 1 just didn't follow through despite multiple attempts to change that.
- 3 Voluntarily wanted to withdraw from program
- 1 moved

# **Strategic Plan**

The IVRS strategic plan is dated 2019-2022. It was developed with input from our State Rehabilitation Council and integrates visions of high achieving private Fortune 500 companies along with a national vocational rehabilitation vision. As a base foundation, the following points are consistently discussed with all staff and serve as our compass for strategic initiatives:

- VR is driven by a commitment to people with disabilities and businesses at the intersection of ability and the demand for talent.
- Principle #1: Innovating Solutions to achieve greater success to and use of vocational rehabilitation services. Our goal is to achieve the most effective outcomes for our customers.
- **Principle 2: Building careers and retaining talent** in America's workforce by investing expertise and resources to benefit our customers.
- Principle 3: Customizing services and expertise that provide flexible supports and services. We accomplish this through specialized strategies to meet the workforce goals of our customers.
- Principle 4: Leading and Engaging in Collaborative Strategies with our partners who
  are working with us to achieve greater collective impact at all system levels (national,
  state, and local)

This is outlined in our strategic plan under the concepts of Visionary Leadership, Customer Focus, Valuing employees and Partners, Managing for Innovation, Management by Facts and Focus on Results and Creating Value.

The following is Feedback gathered during the 2019 program year. We did not do additional surveys with staff in 2020, but focused on implementing our initiatives, We also did a staff wide leadership survey attempting to obtain 360 performance feedback for all levels of our management team. The results will be shared individually with supervisors and integrated on an individual basis into their area office action plans. The area office action plans were new this past year and focused on strategies to impact trend data related to maintaining and improving employment outcomes and maintaining and improving Pre-Employment Transition hours.

#### **Visionary Leadership**

Working Well: Streamlining responsibilities, Pre-Ets, 510 meetings, core partner collaboration, business specialist focus, progressive employment, sector board strategies, success stories, local E 1st Team.

Not Working Well: Internal control documentation, IRSS –reminders and steps to complete, Holding contractors responsible, some performance measures seem unattainable, No concept

of placement blueprint plan, need quarterly survey to staff for feedback, More training on Pre-Ets, Hiring of contract staff should have VR input, Placement culture depends upon office, need curriculum for pre-ets, need budget for pre-ets service delivery, career index use and buy-in. Capturing success stories. Group space in schools, flexibility in scheduling, office "26" goal, more referrals for placement, gap in transition to adult services, summer camp attendance – takes time – not all JC attend

#### **Customer Focus**

Working Well: Dual Customer approach, business service engagement, local flexibility, career index as a strategy, Power DMS, Integration Continuum Assessment, Action oriented work teams, Monitoring visits with contracts, CORE partner collaboration on business training, Peer mentoring with new staff, Job Candidate handbook potential, JC videos

Not Working Well: Training for Power DMS – need refresher, we roll out things before they are finalized, hard to access apprenticeships, No information on Geo Solutions, We don't know partner language, IWD Titles, Need training for CRP's, lack of consistency in summer Pre-Ets, sharing of data. College counselors need to be included in meetings. Need flexibility to serve JC where they are at in life stage. May not be job ready. Need more local outreach and sharing of success, automated texts, training on career counseling

#### **Valuing Employees and Partners**

Working Well: Power DMS, Benefits Planning, Zoom Meetings, flexibility in Discovery, County teams in rural areas, ISE Small business flexibility, Sector strategies

Not Working Well: Manpower Partnerships, Growth of Pre-Ets creates balance issues, Turnover, Benefits Planning is a challenge, More access to AT is schools, Training of new staff is overwhelming, No consistent messaging from supervisors and Des Moines, Communication with MCO's, Office meetings don't work well for training on BP, MI, ISE, Need ethics training for CRC. Need DE leadership at local school meetings. Need QA feedback. Disconnect with business services and partners.

#### **Managing for Innovation**

Working Well: Use of Google, teamwork in offices, cell phone, tablets, Policy Newsletters

Not Working Well: IT Connections, Barriers for access between partners, IRSS Intelligence, Financial staff should know counseling process, Want a QA Newsletter, All staff should have access to technology, Credential measuring, Google calendar trainings, download flexibility for phones, Confusion on uploading files into IRSS. MI Training does not work. No knowledge of Integration Continuum Assessment

#### Management by Facts

Working Well: 510 meetings, supervisor Friday calls, TAP meetings

Not Working Well: Understand and use of data, use of 510 report, budget for pre-ets activities, Need timely feedback for QA, Messaging of data in public settings

#### **Focus on Results Creating Value**

Working Well: Ticket to Work, BP cadre, Increased tools in the tool box, partnerships, open door policy with partners – true collaboration, CRP increasing their value, Employment First training and flexibility

Not Working Well: Tracking data and showing value, limited resources in rural lowa, lack of mental health connections, accessible services for targeted disabilities autism, deaf, turnover of CRP staff, Universal packet for all job candidates, More intentional communication on what is occurring, Lack of training on 413 entries, Section 511 confusion

Following review of the strategic plan work groups several key strategic initiatives were revised or created including the following priority areas:

- 1. ReThink VR performance identifying opportunities for local engagement, creativity, and service delivery with attention on staff training, supervision, engagement and monitoring of performance based upon incremental progress.
- Development of Area Office Blueprint Plans focused on trend data related to employment outcomes and Pre-Employment Transition hours with focused action steps in the areas of: Placement, Community Rehabilitation Providers, Quality of Services/Engagement, and Pre-Employment Transition Hours.
- 3. Focus on employment outcomes and pre-employment transition hours
- 4. Develop a leadership council, which will revise our current coordination council role
- 5. Establish an executive management team, which will combine budget team with agency field impact.
- Revise meeting times related to conducting Planning and Development and Supervisor meetings to establish consistent communication patterns as well as statewide office training meetings.

#### **IVRS Strategic Plan Goals**

#### **Goal 1: VISIONARY LEADERSHIP**

All IVRS staff contribute to the mission and vision of the agency through their daily work and collaboration across work teams. All staff embrace the opportunity to contribute to the mission and vision and learn new skills and knowledge, adapting to an ever-changing environment that is focused on improved employment outcomes for individuals with disabilities.

#### Strategy 1-A

Each area office implements a local area office plan, which serves as a decision- making tool, improving their placement culture and results in increased employment outcomes and pre-employment transition hours.

#### Strategy 1-B

Area offices transition plans are collaboratively developed with local school officials that lead to successful delivery and meeting of pre-employment transition goals and connections for students with disabilities to post-secondary training and/or competitive community integrated employment.

#### Results:

In 2017, IVRS had 2080 outcomes, in 2018, we had 2097 outcomes, in 2019, we had 2124 outcomes, this past program year had 1,930 outcomes. Six area offices were ahead of pace as of March 30, 2020 when the pandemic hit.

Approval was received from the lowa Department of Education related to data sharing, which should provide work efficiencies for field staff in entering measurable skill gains and provide staff capacity. Pre-Ets goals were met and carry forward reduced, which reflects on positive trends.

#### **Goal 2: CUSTOMER FOCUS**

All IVRS staff appreciate the dual customer approach of quality engagement with our job candidates and our business partners, resulting in valued service delivery. All staff have ownership and accountability when service practices do not support the needs of our customer base and provide recommendations to resolve the gap.

#### Strategy 2-A

Training curriculum implemented statewide and across offices that represents individual differences in service delivery areas and critical priorities of individual staff.

#### Strategy 2-B

IVRS identifies and communicates to all staff core competencies in dual customer service outreach and engagement.

#### Strategy 2-C

Expand the capacity of business engagement through effective use of NET, business teams, individual staff and collaborative efforts across teams.

#### Strategy 2-D

Job candidates are engaged and receive services in a seamless process to increase career placement and retention measures through improved services, process improvements and access to resources.

#### Results:

Statewide conference training focused on staff presentations and highlighted success stories occurring in every area office. There was intentional effort to highlight positive customer focus stories, which all staff heard. A major change also occurred in the formation of statewide monthly area office meetings in an effort to improve communication and consistency of messaging.

#### **Goal 3: VALUING EMPLOYEES AND PARTNERS**

Collaborative partnerships increase service capacity, minimize duplication and maximize resources available. All staff strive to share information in an effort to create a seamless system for our customers.

#### Strategy 3-A

Collaborative partnerships occur across systems to build capacity and improved alignment of services.

#### Strategy 3-B

Develop Agency work groups for purposes of sharing promising practices; feedback from all levels is received on policy/processes and service delivery.

#### Strategy 3-C

IVRS management supports and develops structures for existing and emerging VR practices in formal, informal and continuing education environments

#### Strategy 3-D

Employment partnerships are maintained with Department of Veterans Affairs, Iowa Department for the Blind, Iowa Department of Aging, Iowa Workforce Development, Intermediary networks and Employer Disability Resource Network. Identify other collaborative system partnerships that will enhance the ability of state employment systems to positively impact the Governor's priorities.

#### Strategy 3-E

IVRS supports and recognizes the key contributions made by staff in the delivery of services and supports professional development and leadership at the local level positively influencing employee retention.

#### Results:

Power DMS has received significant positive feedback for access to resource information and for minimizing duplication. IVRS contracts and partnerships have continued to be strong, with no significant changes. During the past year, IVRS had public involvement across the Work Based Learning Project, Workforce Entry Project, State Workforce Board, Future Ready Iowa and numerous other system initiatives. The staff wide survey is integrated into management discussions to positively influence local leadership styles and two state committees were formed to address emerging issues related to cultural diversity in staff and job candidates as well as for working with the individuals who are deaf and hard of hearing.

Targeted service results as identified by priorities established by the State Rehabilitation Council				
DISABILITY	PROGRAM YEAR	SUCCESSFUL CLOSURES	REHAB RATE	
Autism	2019	188	50.8%	
	2018	202	56.1%	
	2017	161	52.1%	
Deaf & Hard of Hearing	2019	185	72.0%	
	2018	167	66.5%	
	2017	126	62.7%	
Mental Illness	2019	958	42.5%	
	2018	1075	44.9%	
	2017	971	41.1%	
DD/Cognitive	2019	311	45.7%	
	2018	404	49.4%	
	2017	406	48.7%	

Positive progress was shown in our targeted areas from 2017 to 2018. It is difficult to make comparisons for 2019 due to the pandemic. A variety of initiatives and strategies are in place and we will continue to monitor these efforts.

#### **Goal 4: MANAGING FOR INNOVATION**

IVRS staff remain flexible and adapt to changes and service needs quickly by integrating innovation into their work. All IVRS staff have opportunities for discussion and planning for the future to help the agency achieve greater access to and usability of vocational rehabilitation services. Our goal is to achieve the most effective outcomes for our customers.

#### Strategy 4-A

Create a learning exchange focused on effective policies and practices resulting in alignment and consistent interpretation and application of policy.

#### Strategy 4-B

Develop and maintain a technology infrastructure that can support an ever-emerging service delivery system.

#### Strategy 4-C

IRSS case management system and the use of technology in the field continues to develop, providing opportunities for improved work effectiveness.

#### Strategy 4-D

IRSS case management system and the use of technology in the field continues to develop, providing opportunities for improved work effectiveness.

**Results:** Priority was established to boost case management development and we have three developers who have been employed during the past year with retention and plans to hire one additional developer. We were unsuccessful with obtaining Legislative for three FTE positions in the field to support services for the deaf culture. This will again be a priority for the next year, as we have established grant support for a career training program through the University of Iowa, which should enhance services for the deaf population.

#### **Goal 5: MANAGEMENT BY FACTS**

All IVRS staff use meaningful data to evaluate their individual and work unit performance. Data is used to adapt and adjust actions to positively impact the results for our customers.

#### Strategy 5-A

Utilize data reports and RSA technical assistance monitoring guide to assess agency performance levels.

#### Strategy 5-B

In combination with workforce planning, identify actions to integrate data into budget planning, CORE and personnel decision-making at the agency and field levels.

#### Strategy 5-C

Develop quality assurance program that reflects value and priorities for service delivery.

#### Results:

Communication and management structure for meetings is being changed to support field service training needs. The QA process continued with implementation. RSA federal standards and indicators reflect:

- Decrease of annual employment outcomes, but difficult to analyze with impact of COVID-19
- 2. Maintained rehabilitation rate of .48% with goal of .55% (Incremental improvement from 2017 and 2018 46%, 47% to current 48%) This was a success given COVID-19 environment
- 3. Positive ratio of service for individuals with significant and most significant disabilities
- 4. Exceeding goal of earnings per hour as a ratio to state wages
- 5. Exceeding the expected federal change from application to closure
- 6. Exceeding our minority service rate goal.

#### **Goal 6: FOCUS ON RESULTS AND CREATING VALUE**

All IVRS staff focus on strategies to provide improved service to customers and partners. This approach will assist in planning opportunities and strategies to affect trends, issues and problems in a positive direction.

#### Strategy 6-A

Per the 2018 SRC statewide needs assessment, IVRS programs and services will be assessed to address value in serving individuals with Autism, Deaf and Hard of Hearing, Mental Illness and Developmental Disabilities.

#### Strategy 6-B

Improve communication with our CRP's in the area of Employment First service delivery and in evaluation of satisfaction and quality of services provided.

#### Strategy 6-C

Staff training efforts implemented with consideration of diverse methods in meeting needs and interests of staff and partners.

#### Strategy 6-D

Address capacity for improved benefits planning resources throughout the state for all lowans with disabilities.

#### Strategy 6-E

Identify, assess and evaluate opportunities to procure services better and faster for all customers.

**Results:** In progress with development of state plan in collaboration with core partners as well as progress driven by ReThink VR performance initiative. Statewide Needs assessment was completed and shared with SRC and approved by federal partners. Our Employment First efforts are sustained through a partnership with the Iowa Developmental Disabilities Council, which is funding a pilot project to affect service outcomes related to customized employment and the use of Discovery.

Benefits Planning has been implemented through a tiered cadre approach. Training and webinars are held weekly in an open attendance manner providing opportunities for dialog and specific questions and answers, for both VR staff and our job candidates. This past year saw a growth in family engagement with monthly evening webinars with an average of 40 family members participating.

#### **State Plan Goals**

GOAL 1: IVRS should maintain a close link to the Future Ready lowa goals to ensure all of lowa's workforce will represent a continuum of the most advanced, diverse, skilled and future-ready workers in the nation. lowa's employers will have access to these workers and the supports they may need to employ them.

Each and every employee of IVRS in our field offices has a performance plan highlighting the Governor's goal which includes Training Iowans for the jobs of tomorrow, and this is the heart of Future Ready Iowa. Since 2014, each area office of IVRS has worked to develop a local service plan with the local One-Stops in their region, and these plans have included cross training and awareness of the Future Ready Website, with its information on program opportunities and direction. Specialized vocational rehabilitation services are provided by IVRS through the development of comprehensive service plans which outline the services that VR can provide. such as counseling and guidance, assessment for assistive technology, benefits planning, and specialized business services such as ergonomics, government incentives, specialized supports, accommodations, and accessibility reviews and reports. The IVRS service plans outline the supports and services required for an individual with a disability to obtain the skills they require to prepare for an enter into competitive, integrated employment in local in-demand industries, and other required employment services are obtained through consultation and referral to appropriate partner agencies. IVRS provides technical assistance to the One-Stop center and partners on accessibility for training and job search services, and can collaborate with the other programs to help ensure that job candidates receive the supports and services required for success. Regarding business services, much effort has occurred to promote integration of the regional business services teams and sector boards through strategies such as: Providing joint Outreach to business, and responding to requests for services by the staff who have the expertise; Integrated county teams to address the needs of businesses in a county where specific sector boards do not exist (as in the Davenport region, and parts of Region I); Fully integrated participation on sector boards so that needed information can be provided to businesses by board members who have the expertise; and so that information about the businesses in a sector can be shared throughout the center programs; Jointly planned events that allow businesses in a sector to present information about their industries to job ready candidates from the various partner programs, followed by opportunities for job

candidates to interact individually with the business representatives, gather information, and even apply for a job within the sector industry of their choice (Reconnect: Iowa City/Cedar Rapids).; Jointly planned reverse job fairs, and development of pipelines through corporate development, staff internships to learn about the business, and imbedded staff (Dubuque and Des Moines); Center-wide staffing of job ready cases on a regular basis to help ensure warm referrals, coordination of multi-agency job readiness services, joint representation to businesses for job development and placement, and follow-up.

# GOAL 2: All lowa youth will be afforded the best educational and career opportunities in the nation. lowans will be provided access to high quality education, training and career opportunities.

IVRS has a number of current strategies focused on bringing pre-employment transition services, and real-life work experiences to high school students in all 99 lowa counties. Given the high number of high school students in Iowa who are on IEPs and 504 plans, much effort has been directed to working collaboratively with our high schools and colleges, and in a collaborative manner with Center partner agencies. Our focus has been to begin early with high school students to introduce them, in collaboration with our other partners, to the career pathways in their local areas, and this is accomplished in a variety of ways. First of all, IVRS works closely with our community college partners to work hand-inhand with the intermediary Network initiatives in most regions. This truly expands capacity for IVRS in providing pre-ETS and real-life work experiences such as plant tours, job shadows, career days, job fairs, and the like. IVRS piloted a practice which has become universal involving Interagency representation at the Fall high school planning meetings including Title I, Titles 2 and 3, VR and IDB, Intermediaries and Intermediary Ins. In addition to jointly planned business tours, career days, and job fairs throughout the school year, IVRS has been working closely in all regions with our partners to expand the summer preemployment transition services programs. Other IVRS initiatives have included occupational Skill Training programs, stem camps (Sioux City), the construction simulator for summer programs, and computer based virtual work samples (Z-Space). Some very unique IVRS initiatives have included Project Search in several regions. Making the Grade partnerships with VR, high schools, and local community rehabilitation programs, sector Board Career Videos, the Future Ready website, Registered Apprenticeship orientation and presentation. and use of the Career Index by IVRS staff. One very interesting initiative comes from the Dubuque School System called HEART, and this involves actual hand's on experience in construction in local community projects, coupled with specific classroom training, such that high school graduates are ready for skilled employment or more advanced apprenticeship programs.

# GOAL 3: lowa will improve the structure, accessibility and administration of workforce delivery systems across the state. lowa's workforce delivery system will align all programs and services in an accessible, seamless and integrated manner.

WIOA has called for a collaborative, seamless system of services that will prepare lowa workers for the well-paying jobs of the 21<sup>st</sup> century, and much effort has gone into the development of this collaborative system through partner cross-trainings in every region. Disability Access Committees assess program and physical accessibility, and jointly work out solutions for center issues. Additionally, the Disability Access Committees have spearheaded the Integration Continuum efforts to chart the progress of integration in each One-Stop region. The cross trainings have focused on staff from each program working together to become familiar with the services of the other partner programs, and on the development of effectively making warm referrals and tracking those referrals so that One-

stop customers do have access to all the services that they require, provided by those programs that have the expertise and training to provide those services. Another statewide activity of our Disability Access Committees has been to develop and present Customer surveys and focus groups to determine accessibility issues needing solutions, and as well, Development of local center processes for responding to requests for reasonable accommodations. With regard to business services, the local business services teams have developed Outreach strategies for local businesses, and strategies for responding to requests for services by the staff who have the expertise

# **Disability Determination Services Strategic Planning Efforts**

The Bureau has made progress on the FY 19-22 Strategic Plan goals by strengthening our State/Federal partnership with SSA, increasing employee opportunity for engagement via local and national workgroups/details, enhancing security measures and standard operating procedures, implementing the use of a new case processing system, piloting Information Technology modernization efforts. The DDS is focusing on employee retention through improved training and onboarding programs, implementation of a Leadership development program, and enhanced workplace flexibilities.

# **Resource Reallocations**

The DDS has flexible positions that provide bureau wide support. All FFY 20 hires were allocated to front line service. As compared to all other DDSB's around the nation, the lowa Bureau has one of the highest disability examiner to all staff ration at 52.4%. The national average is 46.5%. If you take into consideration the medical consultants as direct staff the ratio changes to 70.2% as compared to the national average of 54%.

#### **Performance Plan Results**

# **Key Results 1 of 2**

#### **Core Function**

Name: Vocational Rehabilitation Services and Independent Living

**Description:** Iowa Vocational Rehabilitation Services (IVRS) provides a wide variety of services for persons with disabilities that lead to the attainment of their employment, independence and economic goals. Business and industry is also a customer of IVRS to whom various services are provided to help meet workplace and workforce needs. The desired outcome is competitive integrated employment that meets the needs and interests of our eligible job candidates. Services include: assessment, medical referral for the diagnosis and treatment of physical and mental impairments, training, personal assistance services, placement, rehabilitation technology services, maintenance, transportation, small business enterprise assistance, and postemployment services. Services are planned for and delivered according to the individualized needs of the job candidate to achieve employment, and services are expanded beyond what can be obtained through a partner agency due to the unique nature and need of the job candidate.

Why we are doing this: Federal law was enacted after recognizing that individuals with disabilities faced severe discrimination in the workforce and required specialized assistance to achieve equal opportunity under the law. IVRS provides services to help persons with disabilities find and maintain employment or to help them live independently (not in a group home or other care facility). This greatly enhances their quality of life and adds to the lowa economy through reduced dependence on public support and through the payment of taxes. Our work is consistent with the Governor's stated priorities specifically related to the Future Ready lowa Initiative.

What we are doing to achieve results: Our agency is participating in Employment First and Future Ready Iowa initiatives, serving on Regional Workforce Boards, the State Workforce Board, as well as providing Pre-Employment Transition Services, business services, post-secondary education, counseling and guidance for individuals with the most significant disabilities.

IVRS collaborates with approximately 60 plus community rehabilitation programs across the state to provide comprehensive rehabilitation services and occupational skills training. The case management system, Iowa Rehabilitation Services System (IRSS), is closely managed and reviewed for its operating efficiency. This plays an important role in data collection and state/federal reporting and case management. Continued development, improved quality and work effectiveness of the system remains a top priority. This was even in further evidence with the onset of the pandemic and the need to have the majority of staff operate virtually.

IVRS has a federal mandate to serve the most significantly disabled individuals first, when resources are limited. The focus upon vocational placement and the prioritizing of core initiatives in each area office contributes to the number of individuals placed into competitive integrated employment. Through the expertise of the counseling staff, collaboration with job candidates and other services and resources, IVRS connects job candidates to competitive, integrated employment. Every employed job candidate becomes a tax payer and a consumer with more buying power, thereby increasing lowa's economy and tax base, while also saving the

State's support dollars. IVRS has demonstrated a positive return on investment for state dollars that are returned to the economy – serving as an economic stimulus.

IVRS is mandated by Section 511 of the WIOA to encourage job candidates who typically only achieved employment in community rehabilitation programs (CRP) at subminimum wage to explore and discover the opportunities of work competitively in an integrated employment setting. As a result, local IVRS offices have met and developed plans with local community rehabilitation program providers to have a planned approach toward placement services for their most significantly disabled population. Recognizing that the CRPs and IVRS do not have the capacity - nor does the local business community have the capacity - to place hundreds of individuals in supported employment, these plans are instrumental in achieving a successful business labor force model. The Rehabilitation Services Bureau Chief, through a recommendation made by our SRC, conducted outreach efforts with the approximately twentyfour remaining sub-minimum wage providers in lowa to determine their awareness and understanding our process. These numbers continue to reduce and there is an importance on ensuring the VR system collaborates with the Iowa Medicaid system to ensure the two systems are not pitted against each other for service funding or delivery. The ability to align this service delivery is critical to avoid duplication and communication and policy making is established on several different management levels.

Data Sources: IVRS Case Service Records.

**Resources Used**: IVRS is funded with a combination of 78.7% federal funds and matched with 21.3% of non-federal funds that are required to generate the federal funding. State appropriation for 2019 was \$6,083,872.37 Total FTEs were 244.

#1 200,000 NEW JOBS

In PY2019, IVRS placed 1,930 lowans with disabilities into competitive employment. IVRS (170 less than 2018) assisted 26 (5 less than 2018) entrepreneurs with their lowa business! Cumulatively from 2015-2019, 151 businesses were successfully started, expanded or acquired with support from IVRS.

#### #2 15% REDUCTION IN GOVERNMENT

IVRS provides services to individuals with disabilities that span many fields including partnering with the Department of Education, Department of Corrections, Department of Human Services, Department of Veteran Affairs and the Department of Labor. 98 Individuals were on public support (increase of one from 2018) for their living expenses and are now supporting themselves, a savings of \$734,036 annually for the state.

#### #3 25% INCREASE IN FAMILY INCOMES

For those successful IVRS employment outcomes, there was an income increase of \$32.1 million (32.9 last year) from the time of their application status until their case file closure. This is a 303% increase in their income, as reported at application

#### #4 #1 SCHOOLS IN THE NATION

29% of our referrals come from Iowa school districts for youth in transition. In PY2019, 827 students (78 less than 2018) were successfully employed working 31 hours a week (one hour increase from 2018), with average earnings of \$12.89/hour. (.61 increase over 2018) Over \$5.08 million (,08 increase over 2018) was spent on tuition assistance

for students in our post-secondary training programs to obtain educational and occupational skills training to help compete in today's labor market.

# Agency-wide

PY	Potentially Eligible Students Served	Job Candidates Served	Total Job Candidates Served	Closed, Rehabilitated	Hours Worked per Week	Average Hourly Wage
2019	7,825	16,518	24,343	1,930	29	\$13.43
2018	7,149	16,805	23,954	2,110	28	\$12.45
2017	4,726	17,514	22,240	2,090	29	\$12.09
2016	1,918	17,779	19,697	2,230	30	\$12.03
2015	222	17,654	17,876	2,283	31	\$11.84

# Veterans

PY	Veterans Referred	Closed, Rehabilitated	Hours Worked per Week	Average Hourly Wage
2019	104	48	32	\$15.41
2018	160	40	30	\$14.22
2017	178	49	31	\$14.93
2016	194	48	33	\$12.87
2015	194	63	33	\$14.10

# **Transition Students**

PY	Potentially Eligible Students Served	Transition Students Served	Total Transition Students Served	Closed, Rehabilitated	Hours Worked per Week	Average Hourly Wage
2019	7,825	3,149	10,974	827	31	\$12.89
2018	7,149	3,720	10,656	905	30	\$12.21
2017	4,726	3,769	8,495	927	32	\$11.86
2016	1,918	3,806	5,724	993	34	\$11.67
2015	222	3,911	4,133	971	34	\$11.63
2014	1	4,995	4,996	936	34	\$10.88

# **Key Results 2 of 2**

#### **CORE FUNCTION**

Name: Disability Determination Services – Economic Supports

**Description:** The IVRS provides Disability Determination Services to claimants for Social Security Disability Insurance and Supplemental Security Income in Iowa through a relationship with the Social Security Administration (SSA) – per federal regulations.

Why we are doing this: To enhance economic independence for lowans with disabilities through cash benefits and healthier lowans through access to Medicare and Medicaid.

What we are doing to achieve results: The electronic process system to determine claimant eligibility for social security benefits is operating effectively and the DDS has made nearly full transition to the new system. The outdated legacy system will be retired effective June 30, 2021 after our hybrid phase is complete. IVRS DDSB expanded the use of management information using Microstrategy Business Analytics to make business decisions and revised staff performance expectations to improve communication and accountability for service delivery. Continuing business process reviews and targeted quality reviews occur to ensure efficient and accurate service. The DDS performs continuous business process reviews to enhance service and evaluate stewardship. Technology advancements are ongoing with recent improvements to the help desk and the intranet portal. A pilot of decisional support technology using natural language processing and machine learning is underway The DDS teams with state health providers on electronic health records submission and telehealth options. Targeted quality reviews occur to ensure efficient and accurate service. COVID-19 mitigation and recovery have brought forth innovations in policy, processes, and technology.

**Data Sources:** Social Security Administration Office of Quality Assurance and Performance Assessment.

**Resources Used**: This program receives 100% federal funding of approximately \$26.3 million from the Social Security Administration. Total of 155 FTEs.

# **Agency Contacts**

 David Mitchell, IVRS Administrator David.Mitchell@iowa.gov (515) 326.1785

 Steven Faulkner, Chief, Rehabilitation Services Bureau Steven.Faulkner@iowa.gov
 (641) 422.1551

 Liz McLaren, Chief, Disability Determination Services Bureau Liz.Mclaren@ssa.gov (515) 725.0702

 Jeff Haight, Data Specialist Jeffrey. Haight@iowa.gov (515) 281.6520

# **Agency Performance Plan Results**

#### **PY 19**

# (Numbers in red indicate actual result)

## Name of Agency: Department of Education, Iowa Vocational Rehabilitation Services

Agency Mission: To work for and with individuals with disabilities to achieve their employment, independence and economic goals.

Core Function	Performance Measure (Outcome)	Performance Target(s)	Link to Strategic Plan Goal(s)
CF: Vocational Rehabilitation Services and Independent Living	Wage ratio of IVRS clients to state average	0.52 .58	Goal 1 - To maximize every client's opportunity to reach their economic, independence and employment goals.
Desired Outcome(s):  Full-time, or if appropriate, part-time competitive employment in the integrated labor market.			Goal 2 - Increase advocacy and support for rights of individuals with disabilities.
Services, Products, Activities	Performance Measures	Performance Target(s)	`Strategies/Recommended Actions
1. Employment (Vocational Rehabilitation) Org# 0001-283-1000 0001-283-2000 0034-283-0704 0366-283-0708 0395-283-0703 0398-283-0093	A. Percent employed (federal reporting) B. Access to services ratio of minority to non-minority clients (federal reporting) C. Number of employment outcomes (federal reporting) D. Number of Self- Employment clients who achieve start-up or expansion of a business	A. 55.8% 48.01%  B. 0.80 .917  C. 2100 1929  D. 25 26	<ol> <li>High-quality client services and outcomes.</li> <li>Comprehensive system of job placement.</li> <li>Effective collaboration.</li> <li>Manage waiting lists for services.</li> <li>Continued focus on core service delivery efforts. We are seeing a decrease in the rehabilitation rate and the State Rehabilitation Council identified this as a concern as the current ratio is \$47.02%. This is being reviewed and strategies will be implemented in an effort to positively impact the number. Our Self-Employment program went through changes and we have developed a micro-enterprise service system, which we hope will increase outcomes.</li> </ol>
2. Independent Living (Vocational Rehabilitation) Org# 0001-283-0714	A. Percentage of persons meeting their goals  B. Number of persons able to continue to live independently in their homes	A. 55% 70% B. 30 21	1. High-quality client services and outcomes. 2. Effective collaboration. 3. Enhanced external communication. *Staff time dedicated to Independent Living services decreased in the last two fiscal years. In addition, average expenditure per client case is significantly higher compared to 5 years ago. These factors, along with limited program funds, have affected the number of clients served by IVRS in IL services.

# Name of Agency: Department of Education, Iowa Vocational Rehabilitation Services

Agency Mission: To work for and with individuals with disabilities to achieve their employment, independence and economic goals.

<b>Core Function</b>	Performance Measure	Performance Target(s)	Link to Strategic Plan Goal(s)
	(Outcome)		
CF: Economic Supports	Percent of claims	95% 95.9%	Goal 1 - To maximize every client's opportunity to reach their
	accurately determined per		economic, independence and employment goals.
	SSA standards (initial net		
	accuracy)		
Desired Outcome(s):	T		
Economic independence			
for disabled Iowans			
through cash benefits, and			
healthier Iowans through			
access to Medicare and			
Medicaid.			
Services, Products,	Performance Measures	Performance Target(s)	Strategies/Recommended Actions
Activities			
3. Disability	A. Initial claim	A. 85 days 76 days	1. Develop quality management plan.
<b>Determination: Initial</b>	processing time	7 1000/ 100 00/	2. Enhance training where needs are identified.
review of claims and	B. Percent of	B. 100% 102.2%	
continuing disability	budgeted CDRs		
reviews (CDR) (Economic	completed		
Supports			
Org# 0231-283-0716			
0394-283-0702			
0394-283-0712			
0394-283-0722			
0394-283-0723			

# Name of Agency: Department of Education, Iowa Vocational Rehabilitation Services

Agency Mission: To work for and with individuals with disabilities to achieve their employment, independence and economic goals.

Core Function	Performance Measure (Outcome)	Performance Target(s)	Link to Strategic Plan Goal(s)
CF: Agency Resource Management	<ol> <li>Percent of internal customer satisfaction with key support services</li> <li>Percent of time IT network services are available to staff</li> </ol>	1. 85% (Not done) 2. 95% 99%	Goal 3 Increase capacity to serve all VR clients. Goal 4 Increase interest and satisfaction in VR careers.  No internal customer satisfaction survey was completed. Instead, we did a statewide survey effort to impact strategic plan initiatives.
<b>Desired Outcome(s):</b>			
Resources are sufficient to provide services per IVRS mission and federal guidelines for Vocational Rehabilitation and Disability Determination.			
Services, Products, Activities	Performance Measures	Performance Target(s)	Strategies/Recommended Actions
4. Infrastructure (Resource Management) Org# 0001-283-3000 0001-283-4000	A. Percent of required non-federal match dollars generated B. Ratio of employees to supervisors C. Inspection results –	A. 100% 92.5%  B. 12:1 15-1  C. DAS responsibility	<ol> <li>Maintain and improve sustainability model and use IRSS to forecast resource needs.</li> <li>Not fill supervisory positions automatically when vacancies arise.</li> </ol>
	Parker Building	now, as "owner" of the Parker Building	3. Maintain contact with DAS regarding maintenance operations in Parker Building.